LED DOWNLIGHTS (SMOOTH TRIM)

#31365

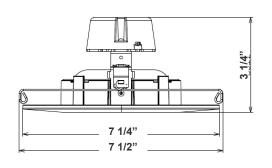
LED TRIMS





LED DOWNLIGHTS (SMOOTH TRIM) - 4" ROUND Ideal for New as well as old residential and commercial constructions.





7 1/2" x 3 1/4"

Features

- 6" Smooth Recessed Trim
- Multi CCT (Selectable Switch on the Back of the driver)
- Isolated Driver for Improved Thermal Management
- Can Rotate after Installation to Align

- 5-Year Warranty
- Spun Aluminum White Powder Coat Finish
- Tilts to 45°

Technical Specification

Electrical:

Voltage: 120V AC
 Output Voltage: 36VDC
 Power Factor: >0.90

Wattage: 11WEfficacy: 81 LP

Total Harmonic Distortion: ≤15 %

Mechanical:

- Spun Aluminum with White Powder Coat Finish
- Includes 8" Medium Base E-26 Screw-in Adapter That Fits any Standard Incandescent Down-light
- Maximum Ambient Temperature: 104°F
- Fits in Standard 6" Recessed Housings

Rated life: 50,000 hrs

Damp Location

Lighting:

- Dimming: TRIAC Dimming (Using Standard TRIAC LED Dimmers)
- LED: Epistar Chip (COB) and Driver—35,000-hour Design Life
- Can Rotate after Installation to Align
- Adjustable Lens" & "Tilts 45"
- Optics: White Translucent Acrylic Lens
- Total Lumens: 900LM
- Color Temperatures: 2700K/ 3000K/ 3500K/ 4000K/ 5000K
- Multi CCT (Selectable Switch on the Back of the driver)
- Color Rendering Index: CRI ≥ 90

Applications:

 LED retrofit trim have been designed to be a flexib lighting solution for retrofit and new constructio applications, Ideal for closets, storage areas, attics, corridors, or general lighting solutions for residential and commercial applications









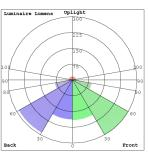


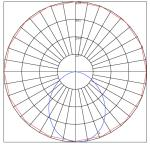


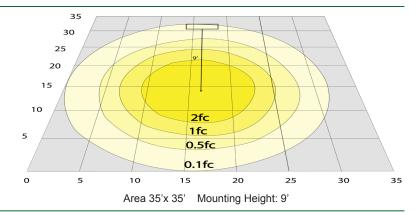


ADDRESS: 13407 DOVER RD APPLECREEK, OH 44606 EMAIL: ORDERS@LEDCENTRA.COM PHONE: 330-440-8322

Photometrics: #31365







BUG Rating: B1-U2-G0

Other Views:







Side View

Front View

Back View

Performance Table: #31365

| MODEL NO. | Wattage | Voltage | Lumens | Color Temp. | BUG Ratin | LPW |
|-----------|---------|---------|--------|-------------|-----------|-----|
| #31365 | 11W | 120V | 900LM | 2700K | B1-U2-G0 | 81 |
| | | | | 3000K | | |
| | | | | 3500K | | |
| | | | | 4000K | | |
| | | | | 5000K | | |

ACCESSORY:



E-26 Includes Medium Base E-26 Screw-in Adapter That Fits Any Standard

FACTORY-INSTALLED OPTION:



EXTERNAL BATTERY BACKUP

ADDRESS: 13407 DOVER RD APPLECREEK, OH 44606
EMAIL: ORDERS@LEDCENTRA.COM PHONE: 330-440-8322